

Matteo Iudice European Central Bank Julius Lüttge European Central Bank Maddalena Ronchi European Central Bank

Financial Constraints and Employment Changes -

Applying the CompNet Financial Module

ECB conference "Enhancing competitiveness and fostering sustainable growth: methodological issues and empirical results", Frankfurt, 25-26 June 2015

Data

CompNet dataset

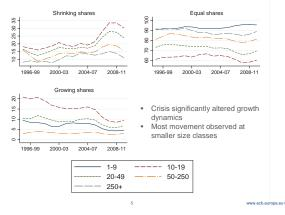
- Firm-level based data, aggregated at the level of sectors, size classes and firm growth within countries and years. Firm growth is measured in terms of movement between size classes in a three-year window (following the same firms).
- Three categories of firms: shrinking, staying in the same size class, growing.
- Categories of financial variables: Performance, Structure of external funding, Financial fragility, Financial independence, Credit/investment constraint.

Data limitations

- · No information on firms that exited the market.
- No growth/decline measured for firms that grew/shrank not enough to change size class.
- Cannot detect whether the jump is of one or of more size classes.

Descriptive statistics

Firm growth by size class



Estimation

Econometric model

- We estimate the impact of financial variables on changes to firms' size class by multinomial logit.
- The dependent variable is categorical: indicates whether a firm reduced its employee numbers, stayed in the same size class, or moved to a higher size class in the three-year period following observation of the financial characteristics.
- Control for country, sector, size class, year, changes in output of the sector and labour productivity.

Selection of the indicators

- CompNet includes various categories of financial indicators. We do a correlation analysis within each category to choose between variables that are highly correlated.
- We estimate a multinomial logit covering all categories of indicators for a comprehensive of picture of firm finance.

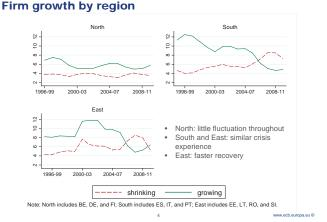
www.ecb.europa.eu @

Research Question

- Which financial characteristics determined the employment decisions of firms during the Great Recession?
- This project contributes to the literature studying the transmission of financial shocks to the real economy.
- We draw on rich financial data covering many aspects of firm finance.
- We focus on ten European countries during 2005 to 2012.
- We uncover differences between factors for growth and for decline in employee numbers.

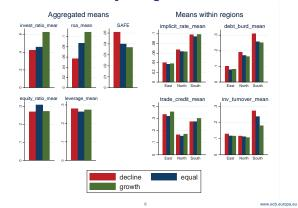
www.ecb.europa.eu @

Descriptive statistics





Financial variables by firm growth



Results

Estimated coefficients:

	(1)	(2)
Shrinking firms	means	medians
Investment ratio	0.3878	-9.6447***
RoA	-26.0432***	-9,6447
Equity ratio	-12,5734***	-18,1157***
Leverage	8,0804	3,3155
Trade credit	0,8760	-1,0909
Implicit rate	21,7811**	25,3890
Inventory turnover	-0,5734	-7,0345*
Debt burden	4,5867	8,1306***
Cash holdings	23.0450***	22.9293***
Collateral	-10,7533***	-7.0527*
Credit contraints	18,5533***	25,4470***
Investment constraints	-0.3453	-0.0386
Growing firms		
Investment ratio	8.2309***	16.0828***
RoA	18.8662***	28.0258***
Equity ratio	-13.2138***	-19,9044***
Leverage	27,7480***	8.3354*
Trade credit	7.9965**	3.5336
Implicit rate	20,3849***	1.3447
Inventory turnover	-2.8167**	-6.5030
Debt burden	-14,5812***	-1.2127
		-1,2127
Cash holdings	-24,3238***	
Collateral	-13,0721***	-1,0086
Credit contraints	-31,4887***	-30,5593***
Investment constraints	-1,0970	-0,8943
Productivity controls	Y	Y
Sectoral output controls	Y	Y
Country dummies	Y	Y
Sector dummies	Y	Y
Size class dummies	Y	Y
Year dummies	Y	Y
Pseudo R-squared	0.4571	0.5265

Straightforward: higher RoA is correlated with lower probability of shrinking and higher probability of growing. More equity is associated with a lower probability of shrinking and a

lower probability of shrinking and a lower probability of growing: expensive source of finance?

Growing or shrinking? Investment ratio is strongly associated with growing but it's not equally correlated with a lower probability of shrinking.

gher cash holdings are associated th higher probability of shrinking nd lower probability of growing: lack investment alternatives?